






LINEAR SLIDES TYPE RTNA/RTLA



Company's headquarters in Dedemsvaart, Netherlands



Innovative design and manufacture of precision linear bearings, frictionless slides, positioning stages and engineered-to-spec motion systems.





INTRODUCTION

PM has engineered and manufactured innovative and top quality precision linear bearings and slides at our research and production facilities in the Netherlands since 1966. We are experts in finding solutions that meet the specific requirements of a wide variety of industry applications. A trusted partner for hundreds of industry heavyweights around the globe, our client base ranges from the semiconductor industry, medical technology and metrology sectors, to industrial automation, space and defence industries.

COMPANY

The key to the exceptional quality of PM products lies in our highly specialised manufacturing machinery and facilities. Specifically, the PM production facility is temperature controlled and built to suppress and minimise distortions caused by vibration. Our precision rails are produced with remodeled, non-standard machinery. The resulting high quality of our products makes PM an attractive supplier for various high-tech industries including semiconductor, optical and life sciences.

NEW PRODUCTS

We constantly deploy the latest technologies to create new products or functionally enhance existing products in our range. Clients typically choose to work with PM for our proven ability to meet a complex set of requirements, mostly including maximum performance of parts in the most compact of spaces. We are always working to further refine the performance of PM products, in order to ensure that we consistently meet the requirements of clients in high-tech industries. The following new PM products are the result of our relentless drive to be operating at the cutting edge of the latest technologies:

- Linear bearing type RNG: is a compact design with high load capacity. Available with optional Anti Cage Creep solution (ACC). Perfectly integrates robustness and compactness.
- Micro roller slide type PMMR: featuring crossedrollers. Designed for best performance in microsized applications.
- Flat Mounted Bearing type FMB: is an extremely flat, low-friction and easy to install table bearing.

CUSTOMISED PARTS

In addition to offering high-quality standardised products, we design and manufacture engineered linear bearings and positioning systems meeting our clients' application-specific requirements.

PM combines the latest knowledge from its in-house R&D department, developments in manufacturing technology

more widely as well as performance insights generated by industry deployment of precision applications.

Over the past 50 years PM has expanded its reach to serve a global client base. Our experienced, multilingual engineering and sales teams stand ready to work with you in realising your demanding projects.

Technical data in this catalogue is based on standard quality grade Q8 (no suffix). For higher quality grades please contact our product experts to discuss your requirements.



DISCLAIMER

This catalogue is the result of a full revision of its previous edition. It reflects the latest progress in linear bearings technology as well as insights gathered from industry application. Any information from previous editions that does not correspond to the data in this current edition, is therefore invalid. Due to the continuous development of our product range, we reserve the right to make modifications without prior notice.

© Copyright October 2020, second edition PM B.V. - Discover Precision

Reproduction in part or in whole is only allowed with written authorization of PM.



PRODUCT OVERVIEW

PM slides are ready-to-install single axis components with capacity for limited linear movement. These crossed roller slides use PM linear bearings type RSD come factory-preloaded, thus assuring consistently high running accuracies, extremely low uniform friction coefficients and long operating lifetimes. With a variety of models and a wide range of sizes available, the designer is given maximum flexibility to find an appropriate solution for all sorts of applications requiring linear movement.

Each type comes with attachment holes drilled to standard configuration to facilitate quick and easy assembly into your application. Thanks to their excellent running characteristics together with their proven solid reliability, these slides are today's standard for applications in the general machine industry's factory automation, including in high precision equipment. Custom designs can be supplied according to your specifications.





1. CROSSED ROLLER SLIDES TYPE RT

- Stroke lengths of 10 to 950 mm
- For highest accuracy performance
- · Normal to high load capacity
- Steel and cast-iron slide bodies
- Available in 6 standard sizes



2. CROSSED ROLLER SLIDES TYPE RTA

- Stroke lengths of 10 to 950 mm
- · Extremely low uniform friction coefficient
- · Normal to high load capacity
- Aluminium slide bodies
- Available in 6 standard sizes



3. DUST-PROTECTED SLIDES TYPE RTNG

- Stroke lengths of 10 to 250 mm
- Protection against dust and dirt
- For highest accuracy performances
- Steel and cast-iron slide bodies
- High rigidity



4. LOW PROFILE SLIDE TYPE RTS

- Stroke lengths of 12 to 130 mm
- For highest accuracy performance
- · Low overall height with high stiffness
- Steel slide bodies
- · Available in 3 standard sizes



5. MINIATURE BALL SLIDES TYPE PMM

- Stroke lengths of 5 to 70 mm
- Ultra-compact and lightweight design
- For rapid and precise movements
- Slide parts made of stainless steel
- · Available in standard 3 sizes

6. MINIATURE CROSSED ROLLER SLIDES TYPE PMMR

- Stroke lengths of 5 to 70 mm
- All parts made of stainless steel
- For highest stiffness and accuracy requirements in the smallest of application spaces
- V_{max}=2 m/s, a_{max}=200 m/s² (20g)
- C_{dyn} up to 1020 N



TECHNICAL DATA

ASSEMBLY

For each type the mounting holes are drilled to standard configuration in the slide top and slide base facilitating quick and easy installation into the application. Threaded holes in the slide parts are according to ISO-standards. Please note that dimensions listed in this catalogue are in mm.

PM linear slides are precision devices; proper mounting is a prerequisite for their performance according to specifications. Slides must be mounted onto rigid, fine-machined (preferably fine-milled or grinded), flat surfaces and must be supported over their entire base length. Specifications as listed are only valid when these conditions are met.

The surface of the side opposite to the preload set screws is ground parallel to the slide axis and can therefore be used as a reference face for mounting the slide into the application.

OPERATING TEMPERATURE

PM slides are capable of operating in a temperature range of -30 °C to +120 °C. For slides which contain plastic components (plastic cages), the operating temperature range is -30 °C to +80 °C.

MAXIMUM VELOCITY AND ACCELERATION

RTN / RTL, RTNG and RTS types crossed roller slides

Max. recommended speed v = 50 m/min.

Max. acceleration $a=8 \text{ m/sec}^2$.

PMM type ball miniature slides

Max. recommended speed v = 50 m/min.

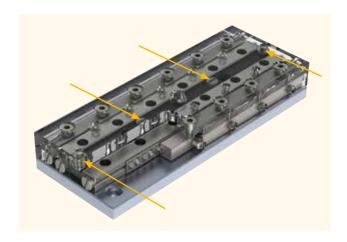
Max. acceleration $a = 8 \text{ m/sec}^2$.

PMMR type crossed roller miniature slides

Max. recommended speed v = 120 m/min. Max. acceleration a = 200 m/sec² (20g).

INTERNAL STROKE LIMIT SCREWS

Crossed-roller slides RTN/RTL and RTNA/RTLA have internal stroke limit screws in the center line of the slides. These screws are for emergency use only and may not be used as a regular stroke end stop, as this can cause permanent damage to the linear bearings.



Example of location internal stroke limit screws

DELIVERED CONDITION

PM slides are ready-to-use. The slides are factory preloaded by the use of lateral set screws and free of play. The amount of preload is approximately 10% of the dynamic load capacity. The slides are delivered with a small quantity of oil for lubrication which also protects the rails in the slides against corrosion. The quality grade of the crossed roller linear bearings which are used in the linear slides is in standard accuracy grade Q8.

The slides are free from stick-slip. The coefficient of friction range for slides fitted with balls or cylindrical rollers is 0.0005 to 0.003. PM slides are manufactured according the best manufacturing standards, offering high smoothness and precision of movement.

PMM and PMMR type of miniature slides are factory preloaded by means of geometry pairing.

SERVICE

PM slides are factory-preloaded and don't need readjustment. Depending on the application requirements the linear bearings need re-lubrication. There are no specific calculations to determine the lubrication intervals for linear bearings, thus it must be determined for each application. However, we recommend a small quantity of lubrication at least twice a year for oil and at least once a year for grease.

The lubrication can be applied to the linear bearings using the lateral gap between the rails. If this is not possible cause of the design of the machine we advise the use of special lubrication holes which can be added to the rails. If this is the case for you, please consult a PM advisor.



STORAGE

PM slides are precision components and need to be handled with great care. Slides are delivered in a package, special developed for optimum protection against external vibrations and contamination. For transport and storage use the original package. Slides should be stored at constant room temperature and under clean and dry conditions. Remove the slides from their packaging just before use.

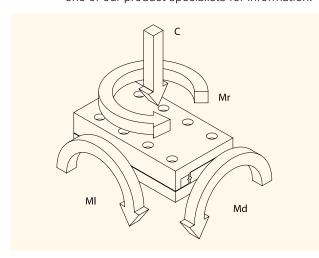
LOADS AND MOMENTS

Slides listed in this catalogue are able to carry loads and moments in any direction. Load ratings are compliant with ISO and DIN standards for calculating roller bearings (ISO standard 281, for miniature slide type PMM DIN 636, part 3). To ensure high running accuracy and to prevent the occurrence of play, any vibration and overloading must be avoided.

Load capacity C, defined in ISO76-1987, is the maximum downward load or force located in the center of the upper part in horizontal zero-position.

- MI = Pitch moment: when a load is cantilevered (not symmetrically mounted) off the end of a slide, parallel to the direction of travel.
- Md = Roll moment: when a load is cantilevered off the side of a slide, perpendicular to the direction of travel.
- Mr = Yaw moment: when a force causes a rotation moment around the centre of an axis.

 Exceeding of the listed moment ratings may reduce the lifetime of the bearings and can degrade accuracy. Please feel free to contact one of our product specialists for information.



VACUUM AND CLEANROOM COMPATIBLE

The majority of PM slides can be prepared for use in (ultrahigh) vacuum or cleanroom environments. Special care has to be taken, for example when selecting low outgassing materials, special lubricants, surface finishings, vented stainless steel fasteners for use in blind tapped holes, special ball- or crossed roller cages as well as switches and wires. Slides are assembled in our modern cleanroom cells certified to ISO/FDIS 14644-1 class 6 with cleanspots class 5.



CUSTOMISED LINEAR SLIDES

In a situation that a standard product does not suit your application we offer customised product service. For example in:

- Special geometry
- Non-standard materials
- Customized cages
- Vacuum and UHV-compatibility
- Low till non-magnetic linear bearings
- Improved raceway surfaces
- Higher load ratings
- Higher speeds / accelerations

With over 50 years' experience we are well equipped and capable to fulfil your orders meeting even the most demanding requirements

Please consult your PM advisor for more information.



Customised miniature slide PMM 2





Frictionless slides type RTNA and RTLA are high-quality preloaded linear motion units ready for mounting. With aluminium as the main material of this component, this model offers numerous benefits, including its low weight, absence of stick-slip effect and ease of mounting into the application. The slides are designed to meet the demands of the general machine industry as well as those users working with precision equipment.

SLIDE BODY MATERIALS

Aluminium, clear anodised finishing

FEATURES AND SPECIFICATIONS

- Incorporates preloaded linear bearings type RSD and double-sided rail, including roller cages
- The slide top and slide base have equal lengths
- 2 standard stroke lengths (N and L stroke)
 Linear strokes are limited by interior-mounted hard end stops, two in the base-plate, depending on

RTLA or RTNA version

RT**N**A-stroke: for normal stroke/travel, with normal loads RT**L**A-stroke: for longer stroke/travel, with reduced loads

- For horizontal and vertical application
- All mounting surfaces are precision ground one flank of the slide (the side opposite to the adjustment screws) is ground parallel to the linear bearings to serve as a reference face
- The slide top is provided with tapped attachment holes, drilled to standard configuration. The slide base is equipped with countersunk through holes, which are compatible with socket head screws.
 Pre-drilled holes enable easy mounting
- The ends of the upper slide comes with tapped holes that permit easy attachment of covers, bellows, or other shields to prevent that contaminants enters the slide and keep the linear bearings clean
- For running accuracies please refer to page 142

OPTIONAL FEATURES

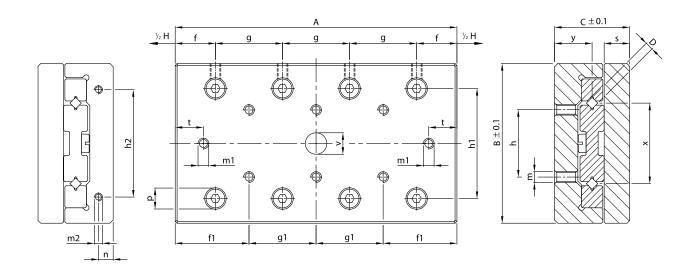
- Slides can be supplied with a height tolerance of ± 0.01 mm
- Cages can be replaced by plastic crossed roller type KZR or type KKLK equipped with balls
- Higher accuracy grade slides
- Stainless steel linear bearings, slide bodies in aluminum with natural or black anodised finishing, all fastening screws stainless steel
- SF finishing for linear bearings offering smooth and ultra-precise operation
- UHV-compatible version

ORDER NOTES

Please specify the following in your order note:

Model no. and quantity needed

Example: 10 pcs. slide type RTNA-3175.



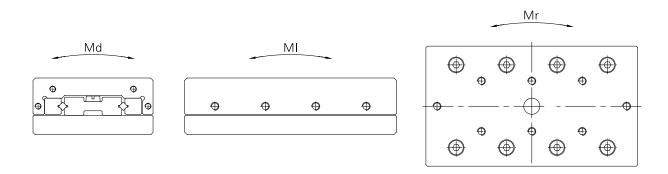
Please see drawings on page 120 and 121 for configuration of mounting holes in the slide base.

	M	ain din	nensio	ns	Stro	ke H										
Туре	Α	В	С	D	RTNA	RTLA	f	f1	g	g1	h	h1	h2	m	m1	m2
RTA-1520	25				10	-			1x10	-						
RTA-1530	35				15	20			2x10	1x10						
RTA-1540	45				20	30			3x10	2x10						
RTA-1550	55				25	40			4x10	3x10						
RTA-1560	65	30	15	1.5	30	50	7.5	12.5	5x10	4x10	10	18.4	12	M2.5	M2	M2
RTA-1570	75				35	60			6x10	5x10						
RTA-1580	85				40	70			7x10	6x10						
RTA-1590	95				45	80			8x10	7x10						
RTA-15100	105				50	90			9x10	8x10						
RTA-2030	35				15	-			1x15	-						
RTA-2045	50				22	30			2x15	1x15						
RTA-2060	65				30	45			3x15	2x15						
RTA-2075	80				37	60			4x15	3x15						
RTA-2090	95	40	21	2	45	75	10	17.5	5x15	4x15	15	25	16	M3	M2.5	M2
RTA-2105	110				52	90			6x15	5x15						
RTA-2120	125				60	105			7x15	6x15						
RTA-2135	140				67	120			8x15	7x15						
RTA-2150	155				75	135			9x15	8x15						
RTA-3050	55				-	30			1x25	-						
RTA-3075	80				37	55			2x25	1x25						
RTA-3100	105				50	80			3x25	2x25						
RTA-3125	130				62	105			4x25	3x25						
RTA-3150	155				75	130			5x25	4x25						
RTA-3175	180	60	25	3	87	155	15	27.5	6x25	5x25	25	41	40	M4	M4	M3
RTA-3200	205				100	180			7x25	6x25						
RTA-3250	255				125	230			9x25	8x25						
RTA-3300	305				150	280			11x25	10x25						
RTA-3350	355				175	330			13x25	12x25						
RTA-3400	405				200	380			15x25	14x25						

Bold = Short lead time item

Regular = Long lead time item - please ask us about prices and lead times

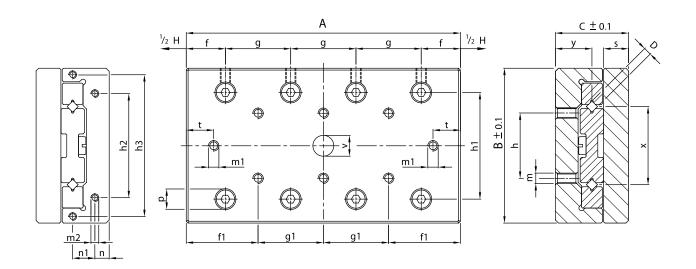




							C _{dyn} in N		Weight	Md ir	Nm	MI ii	ı Nm	Mr in Nm	
n	р	S	t	V	Х	у	RTNA	RTLA	(kg)	RTNA	RTLA	RTNA	RTLA	RTNA	RTLA
			2.45				260	-	0.04	1.4	-	1.2	-	1.5	-
							364	312	0.05	2.1	2.1	2.5	1.9	1.9	1.7
							520	416	0.06	3.5	2.8	4.4	3.1	2.6	2.1
							624	520	0.08	4.2	3.5	5.6	4.4	3.1	2.6
2.5	4.6	5.25	3.7	4.5	13.5	7.5	780	572	0.09	4.9	3.5	7.5	5.0	4.0	2.9
							884	676	0.11	5.6	4.2	8.7	6.2	4.6	3.4
							1040	780	0.12	7.0	4.9	10.6	7.5	5.5	4.0
							1144	832	0.13	7.7	5.6	11.9	8.1	6.1	4.3
							1300	936	0.15	8.4	6.3	13.7	9.4	7.0	4.9
							430	-	0.10	3.1	-	2.8	-	3.4	-
							688	602	0.15	6.2	4.6	6.9	5.5	4.6	4.1
							946	774	0.19	7.7	6.2	11.0	8.3	6.3	5.2
							1204	946	0.24	10.8	7.7	15.1	11.0	8.2	6.3
3.4	6.3	7	5.5	5.5	18	10.75	1376	1118	0.28	12.4	9.3	17.9	13.8	9.5	7.5
							1634	1290	0.33	13.9	10.8	22.0	16.5	11.4	8.8
							1892	1376	0.37	17.0	12.4	26.1	17.9	13.4	9.5
							2150	1548	0.42	18.6	13.9	30.3	20.6	15.4	10.8
							2408	1720	0.46	21.7	15.5	34.4	23.4	17.5	12.1
							-	952	0.30	-	12.2	-	10.9	-	5.4
							1496	1224	0.44	20.4	16.3	21.8	16.3	13.6	11.5
							2040	1632	0.58	28.6	24.5	32.6	24.5	18.2	14.7
							2448	1904	0.72	36.7	28.6	40.8	29.9	22.0	17.0
							2992	2312	0.85	44.9	32.6	51.7	38.1	27.1	20.7
5.5	7.8	8.25	5.5	8	30	12.25	3536	2584	0.99	53.0	36.7	62.6	43.5	32.3	23.2
							4080	2992	1.13	61.2	44.9	73.4	51.7	37.6	27.1
							5032	3672	1.41	73.4	53.0	92.5	65.3	47.0	33.6
						6120	4352	1.68	89.8	65.3	114.2	78.9	57.7	40.3	
							7072	5032	1.97	106.1	73.4	133.3	92.5	67.1	47.0
							8160	5712	2.15	122.4	85.7	155.0	106.1	77.9	53.7

Units: mm





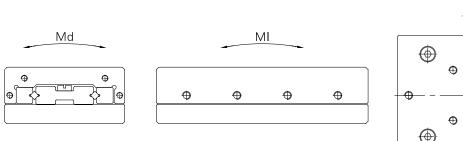
Please see drawings on page 120 and 121 for configuration of mounting holes in the slide base.

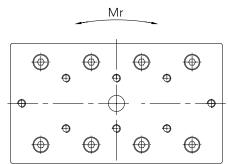
	M	ain dim	ensia	ne	Stro	ke H										
Туре	A	В	C	D	RTNA		f	f1	g	g1	h	h1	h2	h3	m	m1
RTA-4080	85			<u> </u>	50	-	·		1x40	- g		1111	112	III	111	
RTA-4120	125				75	90			2x40	1x40						
RTA-4160	165				105	130			3x40	2x40						
RTA-4200	205				130	170			4x40	3x40						
RTA-4240	245	80	35	4	155	210	22.5	42.5	5x40	4x40	40	53	55	_	M5	M5
RTA-4280	285				185	250			6x40	5x40						
RTA-4320	325				210	290			7x40	6x40						
RTA-4360	365				235	330			8x40	7x40						
RTA-4400	405				265	370			9x40	8x40						
RTA-6100	110				50	70			1x50	-						
RTA-6150	160				75	120			2x50	1x50						
RTA-6200	210				100	170			3x50	2x50						
RTA-6250	260				125	220			4x50	3x50						
RTA-6300	310				150	270			5x50	4x50						
RTA-6350	360	100	40	6	175	320	30	55	6x50	5x50	50	65	60	92	M6	M6
RTA-6400	410				200	370			7x50	6x50						
RTA-6450	460				225	420			8x50	7x50						
RTA-6500	510				250	470			9x50	8x50						
RTA-6600	610				300	570			11x50	10x50						
RTA-6700	710				350	670			13x50	12x50						
RTA-9100	110				50	-	30	55	1x50	-						
RTA-9200	210				100	150			1x100	-						
RTA-9300	310				150	250			2×100	1x100						
RTA-9400	410				200	350			3x100	2x100						
RTA-9500	510	148.4	60	9	250	450	55	105	4x100	3x100	100	104	90	135	M8	M8
RTA-9600	610				300	550			5x100	4x100						
RTA-9700	710				350	650			6x100	5x100						
RTA-9800	810				400	750			7×100	6x100						
RTA-9900	910				450	850			8x100	7x100						
RTA-91000	1010				500	950			9x100	8x100						

Bold = Short lead time item

Regular = Long lead time item - please ask us about prices and lead times







						C _{dyn} in N		Weight	Md i	n Nm	MI ir	ı Nm	Mr i	n Nm			
m2	n	n1	p	S	t	V	Х	У	RTNA	RTLA	(kg)	RTNA	RTLA	RTNA	RTLA	RTNA	RTLA
									1855	-	0.78	31.8	-	29.7	-	25.9	-
									2915	2650	1.14	53.0	53.0	59.4	51.9	36.5	33.5
									3710	3445	1.51	74.2	63.6	81.6	74.2	46.0	42.7
									4770	4240	1.87	95.4	84.8	111.3	96.5	59.6	52.7
M3	6.5	-	10	10.5	9	9.5	40	18.5	5830	4770	2.24	116.6	95.4	141.0	111.3	73.6	59.6
									6890	5565	2.60	137.8	106.0	170.7	133.6	87.9	70.1
									7950	6360	3.00	159.0	127.2	200.3	155.8	102.4	80.7
									9010	7155	3.30	180.2	137.8	230.0	178.1	116.9	91.5
									9805	7950	3.70	190.8	159.0	252.3	200.3	127.9	102.4
									4320	3780	1.65	97.2	72.9	97.2	77.8	68.7	62.2
									6480	5400	2.43	145.8	121.5	175.0	136.1	100.1	83.6
									8640	6480	3.20	194.4	145.8	252.7	175.0	135.4	100.1
									10800	8100	3.98	243.0	170.1	330.5	233.3	172.2	126.4
									13500	9720	4.75	291.6	218.7	427.7	291.6	219.3	153.7
M4	8	15	11	12	10	11	46	20	15660	11340	5.52	340.2	243.0	505.4	349.9	257.4	181.6
									17820	12420	6.30	388.8	267.3	583.2	388.8	295.6	200.4
									19980	14040	7.07	437.4	315.9	661.0	447.1	334.0	228.8
									22140	15660	7.86	486.0	340.2	738.7	505.4	372.5	257.4
									27000	18900	9.41	607.5	413.1	913.7	622.1	459.4	314.8
										21600	10.91	704.7	486.0	1069.2	719.3	536.8	362.9
									6750	-	3.55	210.6	-	151.2	-	223.8	-
									13500	10800	6.92	526.5	421.2	529.2	378.0	338.2	283.0
									21600	16200	10.50	842.4	631.8	982.8	680.4	534.6	400.1
										21600	14.17	1053.0	842.4	1360.8	982.8	712.2	534.6
M4	11	20	14	17	17	14	78	31		25650	17.84	1368.9	947.7	1738.8	1209.6	894.5	640.4
										31050	21.51	1684.8	1158.3	2192.4	1512.0	1116.2	784.8
										35100	25.18	1895.4	1368.9	2570.4	1738.8	1302.3	894.5
										40500	28.95	2211.3	1579.5	2948.4	2041.2	1489.2	1042.1
									64800	44550	32.52	2527.2	1684.8	3402.0	2268.0	1714.0	1153.4
									71550	49950	35.98	2737.8	1895.4	3780.0	2570.4	1901.7	1302.3

Units: mm



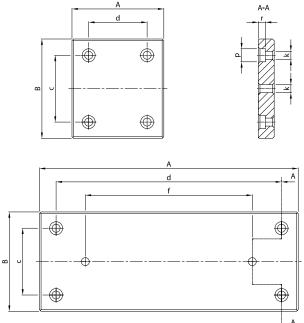


Fig. 1

Fig. 2

Configuration of mounting holes in the slide base

Туре	Α	В	С	d	е	f	g	k	р	r	Fig.
RTA-1520	25			17	-	-	-				1
RTA-1530	35			27	-	-	-				1
RTA-1540	45			37	-	-	-				1
RTA-1550	55			47	-	25	-				2
RTA-1560	65	30	22	57	-	30	-	3	5	2.5	2
RTA-1570	75			67	-	35	-				2
RTA-1580	85			77	-	40	-				2
RTA-1590	95			87	-	45	-				2
RTA-15100	105			97	-	50	-				2
RTA-2030	35			25	-	-	-				1
RTA-2045	50			40	-	-	-				1
RTA-2060	65			55	-	-	-				1
RTA-2075	80			70	-	-	-				1
RTA-2090	95			85	-	45	-				2
RTA-2105	110	40	30	100	-	50	-	3.8	6.3	3.3	2
RTA-2120	125			115	-	30	-				2
RTA-2135	140			130	-	40	-				2
RTA-2150	155			145	-	40	-				2
RTA-3050	55			35	-	-	-				1
RTA-3075	80			60	-	-	-				1
RTA-3100	105			85	-	-	-				1
RTA-3125	130			110	-	-	-				1
RTA-3150	155			135	-	75	-				2
RTA-3175	180	60	40	160	-	86	-	4.8	7.8	4.3	2
RTA-3200	205			185	-	55	-				2
RTA-3250	255			235	145	55	_				3
RTA-3300	305			285	165	65	-				3
RTA-3350	355			335	195	75	-				3
RTA-3400	405			385	225	85	-				3

Bold = Short lead time item

Regular = Long lead time item - please ask us about prices and lead times



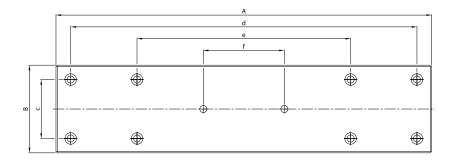


Fig. 3

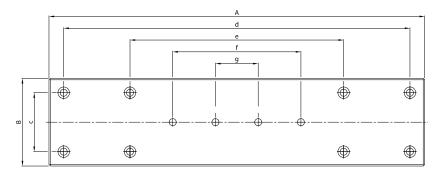


Fig. 4

Туре	Α	В	С	d	е	f	g	k	р	r	Fig.
RTA-4080	85			65	-	-	-				1
RTA-4120	125			105	-	_	-				1
RTA-4160	165			145	-	-	-				1
RTA-4200	205			185	-	105	-				2
RTA-4240	245	80	55	225	-	145	-	5.5	10	5.4	2
RTA-4280	285			265	-	185	-				2
RTA-4320	325			305	145	225	-				3
RTA-4360	365			345	185	265	-				3
RTA-4400	405			385	225	305	-				3
RTA-6100	110			90	-	-	-				1
RTA-6150	160			140	-	-	-				1
RTA-6200	210			190	-	100	-				2
RTA-6250	260			240	-	120	-				2
RTA-6300	310			290	-	150	-				2
RTA-6350	360	100	60	340	200	80	-	6.8	11	6.3	3
RTA-6400	410			390	230	90	-				3
RTA-6450	460			440	260	100	-				3
RTA-6500	510			490	290	110	-				3
RTA-6600	610			590	350	210	70				4
RTA-6700	710			690	410	250	90				4
RTA-9100	110			80	-	-	-				1
RTA-9200	210			100	-	-	-				1
RTA-9300	310			200	-	-	-				1
RTA-9400	410			300	-	180	-				2
RTA-9500	510	148.4	90	400	-	240	-	9	14	8.7	2
RTA-9600	610			500	340	120	-				3
RTA-9700	710			600	400	140	-				3
RTA-9800	810			700	460	280	100				4
RTA-9900	910			800	520	320	120				4
RTA-91000	1010			900	600	360	120				4

Units: mm



RUNNING ACCURACIES AND TOLERANCES

The table below shows the accuracies for different types of PM slides. Accuracies are checked with the slides being in unloaded horizontal position. Values displayed below are also applicable to 2-axis combinations. Where relevant, please refer to the appropriate stroke lengths.

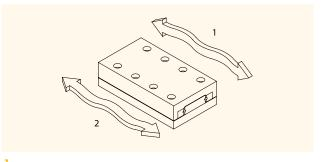
In more complex cases, for instance involving a combination of axes, please contact us for expert support. On request we are able to deliver the precision slides provided with a certificate of compliance, on the basis of measurement by laser accuracy equipment. Special higher accuracy grade slides are available on request.

Туре	A in mm	Straight line accuracy in μ m over travel lenght on the side	Flatness accuracy in μ m over travel lenght on the top	Parallelism in μ m, neutral position on slide top
	25-50	2	2	5
	55-95	3	2	6
DT	105-155	4	3	7
RT (DTN/DTL)	160-305	4	3	8
(RTN/RTL)	310-510	4	4	10
	510-710	5	4	13
	810-1010	5	5	15
	25-50	2	2	5
	55-95	3	2	5
RTA	105-155	4	3	8
(RTNA/RTLA)	160-305	4	3	10
Aluminum	310-510	4	4	15
	510-710	5	4	20
	810-1010	5	5	25
	52-91	2	2	5
	106-166	3	2	6
RTNG	171-314	3	3	7
HING	317-517	4	3	10
	524-817	4	4	13
	824-1028	5	5	15
	25-45	3	3	2
RTS	55-95	4	4	4
	105-155	5	5	5
PMM and	15-30	3	4	5
PIVIIVI and PMMR	35-50	4	4	6
PIVIIVIN	60-80	5	6	8

Tolerance on the height +0.03 mm /-0.1 mm | Optional: Slides can be supplied with a height tolerance of ± 0.01 mm

- **1. STRAIGHT LINE ACCURACY:** this is the amount of error deviance from the ideal straight line of travel in the vertical plane.
- **2. FLATNESS ACCURACY:** this is the amount of error deviance from the ideal straight line of travel in the horizontal plane.

PARALLISM IN μm, NEUTRAL POSITION ON SLIDE TOP: the parallellism of the slide surfaces occures unloaded on a flat, horizontal surface in zero-position.







PM RESEARCH AND PRODUCTION FACILITIES



PM B.V.

Galileistraat 2 NL-7701 SK, Dedemsvaart The Netherlands

Tel:+31 523 61 22 58 info@PM.nl

www.PM.nl

2020